Medicinal Plants stand package

11 - 13 JUNE 2024




MEDICINAL PLANTS STAND PACKAGE INCLUDES

- White aluvision walls (2,5 meter height)
- 1 high eye-catcher including full colour visual (2 meter width x 3,5 meter height)
- Lockable storage for stands 9m² (1m x 1m);
- Lockable storage for stands from 12m² and up (2m x 1m);
- Name & stand nr on accent panel
- Carpet antracite
- Spotlights; 1 spot per 4 sqm & 2 on visual
- 3 kW electricity connection incl. 220-volt socket
- 4 chairs & 1 table
- 1 counter/desk & 1 barstool
- Daily stand cleaning

UPGRADE OPTIONS VIA THE RAI WEBSHOP


- Catering
- Logo on the counter (800 x 800 mm)
- Furniture (chairs, tables, counter)
- Internet
- Professional power and 24 hours continuous power
- TV screens, up to 55" can be afixed to your standwall.
 Please contact es@rai.nl to ask for a proposal for a wall reinforcement.
- Raised floor




CORNER STAND (NO VISUAL INCLUDED) 9m² and up



CORNER STAND 12m² and up

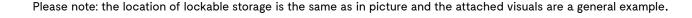


WALL STAND 12m² and up



FRONT STAND 12m² and up

If you have questions regarding stand construction or graphics, please do not hesitate to contact Exhibitor Services via es@rai.nl





DEADLINE TO UPLOAD YOUR GRAPHIC FILE(S): 10-05-2024

UPLOAD LINK FOR YOUR GRAPHIC

Early February you'll receive an e-mail with a link. Via this link you can upload the file with the artwork of your full colour visual and order extra graphics. After uploading files, the total costs will be displayed. When you click on the confirmation button you approve the files for printing and additional extra costs. The invoice will follow within two weeks after the show.

After the deadline, no more files will be accepted (without exceptions) and the GreenTech team decides what will be on the visual. See example in the visuals of the stands.

SPECIFICATIONS GRAPHIC

- Measurements standpackage visual: 1984mm width x 3472mm height;
- Files: Only PDF;
- Resolution: 100 DPI for high resolution, 70 DPI (minimum) for large format prints (on final format);
- Ratio: Format file in proportion, preferably 10% or 100% of the final size (2000mm width x 3500mm height);
- Solid colours: Use the PMS colour palette, then state the PMS type and number;
- Texts: Convert to letter outlines.
- Please note, doors can't be printed.
- Please note, do not place letters or images on the edges of the print.

